AF30.2A MINIMUM CLEARANCES

RESIDENTIAL INSTALLATION	Α	В	С	D	E	F	J
Roof exit; parallel and corner minimum clearances	10.75" 273 mm	6" 153 mm		16.375" * 416 mm	-	16.875" * 429 mm	37" 940 mm
Wall exit; parallel and corner minimum clearances	10.75" 273 mm	6" 153 mm		16.375" * 416 mm		16.875" * 429 mm	37" 940 mm
MOBILE HOME INSTALLATION							
Roof exit only; parallel and corner minimum clearances *Fan Kit or Rear Shield Kit & Outside Air Kit required	10.75" 273 mm	6" 153 mm		16.375" * 416 mm		16.875" * 429 mm	37" 940 mm

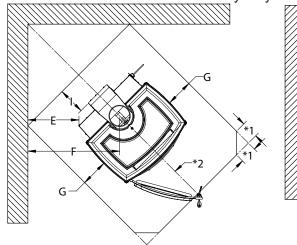
This appliance must be installed in compliance with all local codes and regulations.

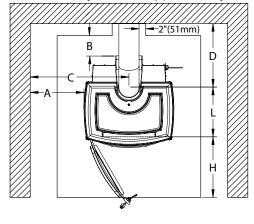
Refer to local codes and pipe manufacturer specs for required minimum clearances.

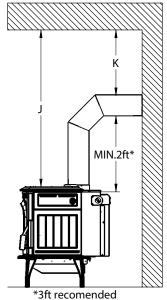
Flue pipe must be 6" diameter and 24 MSG steel construction. Do not use aluminum or galvanized steel.

*In Canada, a minimum 18" (457 mm) clearance from single wall pipe is required.

Minimum clearances may only be reduced by means approved by the regulatory authority.







*1 = 5 %" (149 mm) in Canada and 2 ½" (54 mm) in USA

^{*2 = 57 %&}quot; (1465 mm) in Canada and 55 %" (1413 mm) in USA

G = 2 3/4" (70 mm) in USA	H = 16" (406 mm) in USA	I = 0" (0 mm) in USA	K = 18" (457 mm) for single wall pipe in Canada
8" (203 mm) in Canada	18" (457 mm) in Canada	8" (203 mm) in Canada	

The Ember Protection Shield is not required to have an insulation value, but must be listed under UL 1618-2009 (Type 1) and must have a minimum size of:

USA: 35" x 42 1/8" (889 x 1070 mm) and Canada: 45 1/2" x 52 1/8" (1156 x 1324 mm)

Alcove: min width = 51" (1295 mm), max depth = 48" (1219 mm), min height above stove top = 37" (940 mm)

FLOOR PROTECTION

If the appliance is installed on a combustible floor, a non-combustible shield must be used underneath the appliance. In the USA, the non-combustible shield must extend 16" out from the front and 8" out from either side of the fuel-loading door. In Canada, the non-combustible shield must extend 8" out from the rear and either side ofthe appliance and 18" out from the front of the loading door. A non-combustible shield is also required underneath the chimney connector and extend at least 2" on either side of the chimney connector. This floor protection is required to prevent sparks from falling onto the combustible floor (see CSA B365-M87). This appliance does not require a thermal hearth pad protection. Blaze King does not recommend adhesive based vinyl flooring in front of appliances due to thermal expansion and warping which could be permanent.